SOUTH EASTERN EUROPE

Solutions for Demanding Business





Financial Results for Q2 2015 And Business Update

August 6th, 2015

Warsaw

solutions for demanding business



Q2 2015 results



Q2 2015 highlights – upward trend continued

- Consistently with ASEE strategy increasing revenues from **Own Solutions**
- New references from markets **outside SEE region**
- Continued growth of **Payment business**
- Continued improvement in **Banking BU**. Promising pipeline of projects
- **Restructuring** actions continued in Croatia and Kosovo
- Anticorruption themes in Romania put **public administration projects on hold**



Good Q2'15 results fuelled by BU Banking

mEUR	Q2 2015	Q2 2014	Δ ΥοΥ	mPLN	Q2 2015	Q2 2014	Δ ΥοΥ
Revenue Total	29.5	29.0	+2%	Revenue Total	121.9	121.02	+1%
EBITDA	5.2	3.9	+33%	EBITDA	21.4	16.2	+32%
EBIT	3.4	2.5	+36%	EBIT	14.2	10.6	+34%
NPAT	2.8	2.2	+29%	NPAT	11.7	9.1	+28%
EBITDA %	17.5%	13.4%					
EBIT %	11.6%	8.7%					



Very good results in H1'15 – improving performance in Banking and Payments

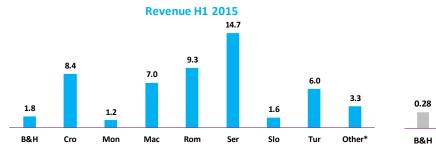
mEUR	H1 2015	H1 2014	Δ ΥοΥ	mPLN	H1 2015	H1 2014	Δ ΥοΥ
Revenue Total	53.3	52.7	+1%	Revenue Total	220.4	220.3	+1%
EBITDA	9.2	6.9	+34%	EBITDA	38.2	28.8	+34%
EBIT *	5.8	4.4	+31%	EBIT	24.0	18.6	+31%
NPAT*	4.8	3.9	+24%	NPAT	19.8	16.1	+24%
EBITDA %	17.3%	13.1%					
EBIT %	10.9%	8.4%					

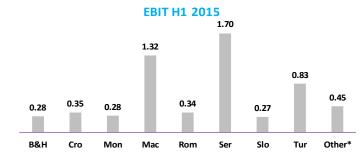
* Normalized EBIT = EUR 5.7m (PLN 23.5), normalized NPAT = EUR 4.5m (PLN 18.5) – excluding return of tax on civil law transactions overpaid in 2008-10



Growth in EBIT coming from Macedonia and medium/small operations

mEUR	Revenue H1 2015	Revenue H1 2014	Change	% Diff	EBIT H1 2015	EBIT H1 2014	Change	% Diff
B&H	1.79	1.52	0.27	+18%	0.28	0.11	0.17	+148%
Cro	8.35	7.94	0.41	+5%	0.35	0.36	-0.01	-4%
Mon	1.16	1.13	0.03	+2%	0.28	0.20	0.09	+45%
Mac	7.02	5.52	1.50	+27%	1.32	0.81	0.51	+62%
Rom	9.30	12.75	-3.45	-27%	0.34	0.53	-0.19	-36%
Ser	14.74	14.28	0.46	+3%	1.70	1.55	0.15	+10%
Slo	1.59	1.25	0.34	+28%	0.27	0.11	0.16	+152%
Tur	6.05	5.47	0.57	+10%	0.83	0.95	-0.12	-13%
Other*	3.31	2.86	0.45	+16%	0.45	-0.17		
GASEE	53.31	52.72	0.59	+1%	5.81	4.44	1.37	+31%





*Other entities include Kosovo, Albania, Bulgaria and Poland



Safe liquidity position

mEUR	Q2 2015	2014 YE	Δ
Cash and cash equivalents	9.3	13.1	-3.9
Short term investments	10.4	8.4	2.0
Short term and long term debt	-9.5	-10.1	0.6
Net Cash	10.1	11.4	-1.2
Receivables and Prepayments	29.0	29.9	-0.9
Liabilities, Provisions and Deffered Income	-23.8	-27.7	4.0
Inventory	5.0	3.8	1.2
Operational Balance	20.4	17.4	3.1





Operating cash flow and cash conversion ratio improved after Q2'15

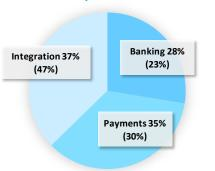
mEUR	Q2 2015 LTM	2014	2013
Operating cash flow	17.4	18.3	9.6
Debt increase	2.3	8.0	3.1
- CAPEX - IT Infrastructure for outsourcing	-6.3	-10.1	-3.9
- Other CAPEX	-2.5	-2.4	
- R&D	-1.5	-1.9	-3.0
Free cash flow	9.4	11.9	4.2
Cash conversion ratio*	76%	108%	41%

*Cash conversion ratio calculated as Free cash flow to EBIT

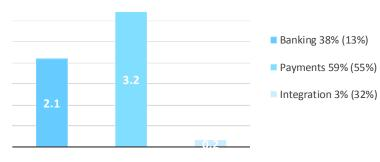


Growing results in Banking and Payments compensate well decline in Integration

mEUR	Revenue H1 2015	Revenue H1 2014	Change	EBITDA H1 2015	EBITDA H1 2014	Change	EBIT H1 2015	EBIT H1 2014	Change
Banking	14.7	12.1	2.6	2.8	1.2	1.6	2.1	0.6	1.5
Payments	18.7	15.6	3.1	5.4	3.7	1.7	3.2	2.4	0.8
Integration	19.9	24.9	-5.0	0.7	1.9	-1.2	0.2	1.4	-1.2
Other	0.0	0.1	-0.1	0.4	0.1	0.3	0.3	0.0	0.3
Asseco SEE Group	53.3	52.7	0.7	9.2	6.9	2.3	5.8	4.4	1.4



Revenue per BUs H1 2015



EBIT contribution H1 2015



Banking BU: new implementations behind growing results

mEUR	H1 2015	H1 2014	Δ
Revenue Total	14.7	12.1	+22%
EBITDA	2.8	1.2	+130%
EBIT	2.1	0.6	+269%
EBITDA %	18.9%	10.0%	
EBIT %	14.2%	4.7%	

Highlights:

- Core banking implementation in **Ziraat bank** in Montenegro and Kosovo
- Authentication and antifraud solution for Credem Bank in Italy
- PFM solution for **UniCredit** CEE Group Countries
- Authentication solution for Sberbank Slovenia



Payment BU: growth in both physical and virtual payments

mEUR	H1 2015	H1 2014	Δ
Revenue Total	18.7	15.6	+20%
EBITDA	5.4	3.7	+46%
EBIT	3.2	2.4	+33%
EBITDA %	28.6%	23.4%	
EBIT %	17.2%	15.5%	

Highlights:

- First ASEE reference in Africa PG solution (NestPay) for Marocco telco company
- Delivery of **mPayment** solution to one of international banks in Romania for innovative mobile payment project
- Delivery of 148 ATMs to major bank in Croatia and 50 units to bank in Kosovo
- Expansion of **POS** network for a major bank in Slovenia



SI BU: few big projects compared to 2014

mEUR	H1 2015	H1 2014	Δ
Revenue Total	19.9	24.9	-20%
EBITDA	0.7	1.9	-62%
EBIT	0.2	1.4	-88%
EBITDA %	3.7%	7.7%	
EBIT %	0.8%	5.5%	

Highlights:

- FinanceFlex Consumer Finance Solution for one of the car leasing companies in Turkey
- Fidelity Asset Management for one of the banks in Turkey and Dynatrace APM for one of the mobile operators in Turkey
- EPFM Management of technical documentation for Serbian Electricity Distribution company –EPS
- **DCS** Departure System Control for the Airport in Belgrade

solutions for demanding business



Payment Industry & ASEE Payment Today



Definition of Payment Industry

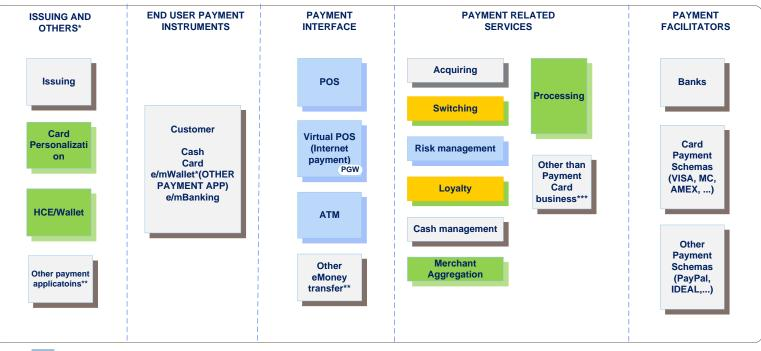
Payment industry is technology ecosystem that provides

modern and traditional ways of Payments including

Cash, Card, e/m Wallet, e/m money transfer



Payment Industry Map



Existing ASEE Payment Business

Note: Most of these interfaces, serivces and issuing solutions can be offered to Banks, Merchants and others

Partialy offered by ASEE Payment Business

Planned extension of the portfolio

*these are also payment related services

**non-card related

***like municipality or health card, can include payment functionalities

ASEE Payment Business and Markets

- CAGR for 2012-2014 of 9.6% (Rev) and 20.9% (EBITDA)
- Expansion into Aggregation services in Turkey 2015 and in 2015 & 2016 introducing HCE/Wallet
- By acquisitions introducing Processing, card personalization, switching & merchant aggregation in 2016

- Strong local presence in 12 countries
- Entering other markets with services*
- 150+ bank customers

2014:

- Rev: 32.3 M, EBIT 5.1 M
- 343 employees





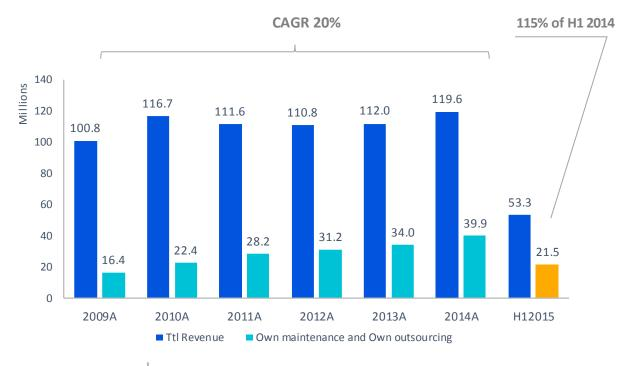
solutions for demanding business



Strategic KPIs and outlook for 2015



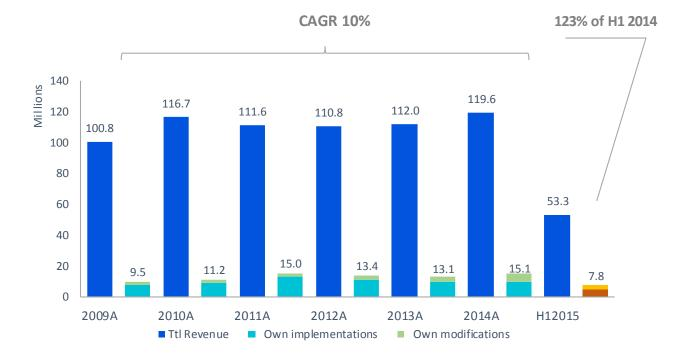
Maintenance and Outsourcing



	2009A	2010A	2011A	2012A	2013A	2014A	H12015
Cost Coverage	51%	56%	60%	62%	61%	66%	69%



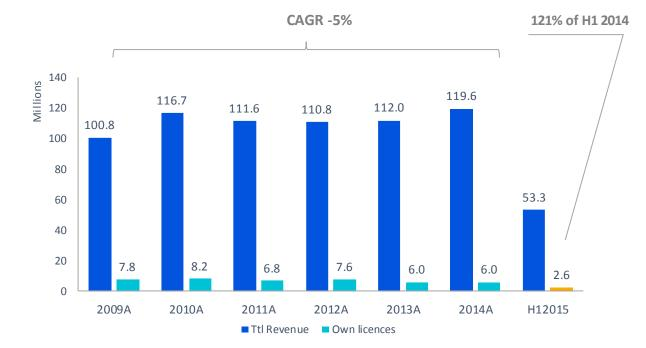
Implementations and modifications







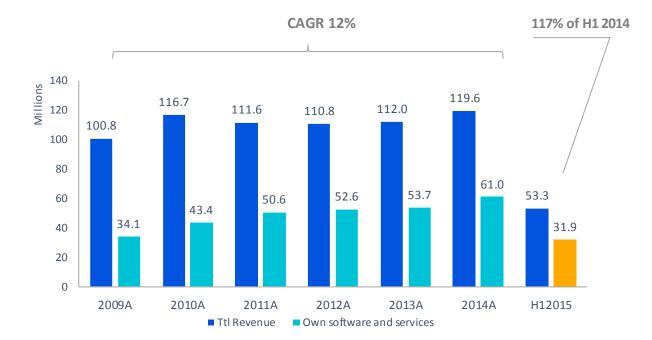
Licences



21



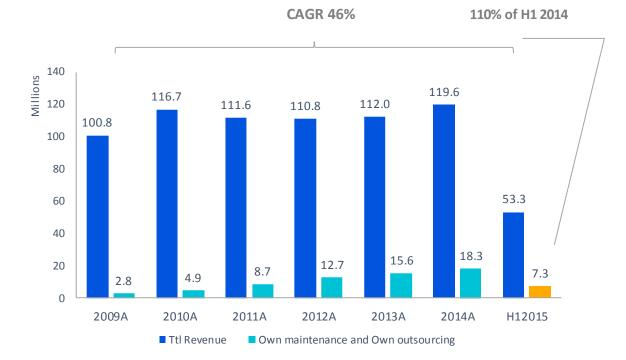
Own software and services







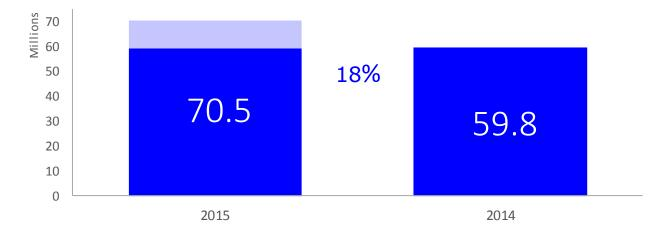
New Markets*





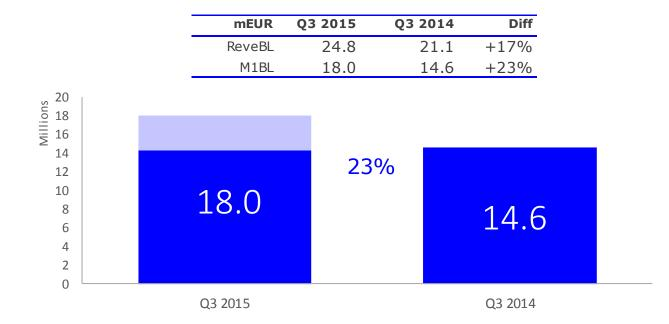
Increase in backlog in 2015

mEUR	2015	2014	Diff
ReveBL	96.2	89.6	+7%
M1BL	70.5	59.8	+18%





Increase in backlog in Q3 2015



solutions for demanding business



Thank you

http://asseco.com/see/



Legal disclaimer

The content presented in this presentation is subject to copyright protection and has the ownership title. Texts, graphics, photographs, sound, animations and videos as well as their distribution in the presentation are protected under the Copyright and related rights Law. Unauthorized use of any material contained in the presentation herein may constitute an infringement of copyright, trademark or other laws. The materials in this presentation may not be modified, copied, publicly presented, executed, distributed or used for any other public or commercial purposes, unless the Board of Asseco South Eastern Europe S.A. gives consent in writing. Copying for any purpose, including commercial use, distribution, modification or acquisition of the contents of this presentation by third parties is prohibited. Moreover, this presentation may contain reference to third-party offers and services. Terms of use for such offers and services are defined by these entities.

Asseco South Eastern Europe S.A. assumes no responsibility for the conditions, contents and effects of the use of offers and services of these entities. The data and information contained in this presentation are for information purposes only. Presentation was prepared with the use of IDSCOLE company products.

The name and logo of *Asseco* are registered trademarks by Asseco South Eastern Europe S.A. parent company – Asseco Poland S.A. and cannot be used without prior express consent.

2015 © Asseco South Eastern Europe S.A.

SOUTH EASTERN EUROPE